# Equivalence of DFAs and NFAs

#### Informatics 2A: Lecture 4

#### John Longley

School of Informatics University of Edinburgh jrl@inf.ed.ac.uk

27 September, 2011

#### 1 Equivalence of DFAs and NFAs

- The goal: converting NFAs to DFAs
- Worked example
- The general construction
- Clicker exercise

2 First application: union of regular languages

### DFAs and NFAs

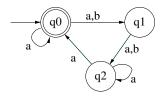
The goal: converting NFAs to DFAs Worked example The general construction Clicker exercise

- By definition, a regular language is one that is precisely recognized by some DFA.
- Every DFA is an NFA, but not vice versa.
- So you might wonder whether NFAs are 'more powerful' than DFAs. Are there languages that can be recognized by an NFA but not by any DFA?
- In this lecture, we'll see that the answer is No. In fact, any NFA can be *converted* into a DFA with exactly the same associated language.
- So regular languages can equally well be defined as those that are exactly recognized by some NFA. This makes it easy to prove some further useful facts about regular languages.

The goal: converting NFAs to DFAs Worked example The general construction Clicker exercise

#### NFAs to DFAs: the idea

Given an NFA N over  $\Sigma$  and a string  $x \in \Sigma^*$ , how would you *in practice* decide whether  $x \in \mathcal{L}(N)$ ?



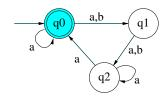
String to process: aba

Idea: At each stage in processing the string, keep track of all the states the machine might possibly be in.

The goal: converting NFAs to DFAs Worked example The general construction Clicker exercise

# Stage 0: initial state

At the start, the NFA can only be in the initial state q0.

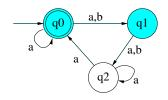


String to process:	aba
Processed so far:	$\epsilon$
Next symbol:	а

The goal: converting NFAs to DFAs Worked example The general construction Clicker exercise

# Stage 1: after processing 'a'

The NFA could now be in either q0 or q1.

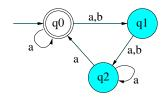


String to process:	aba
Processed so far:	а
Next symbol:	b

The goal: converting NFAs to DFAs Worked example The general construction Clicker exercise

# Stage 2: after processing 'ab'

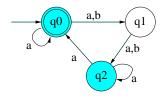
The NFA could now be in either q1 or q2.



String to process:	aba
Processed so far:	ab
Next symbol:	а

# Stage 3: final state

The NFA could now be in q2 or q0. (It could have got to q2 in two different ways, though we don't need to keep track of this.)



String to process: aba Processed so far: aba

Since we've reached the end of the input string, and the set of possible states includes the accepting state q0, we can say that the string aba is accepted by this NFA.

## The key insight

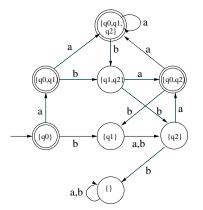
The goal: converting NFAs to DFAs Worked example The general construction Clicker exercise

- The process we've just described is a completely deterministic process! Given any current set of 'coloured' states, and any input symbol in  $\Sigma$ , there's only one right answer to the question: 'What should the new set of coloured states be?'
- What's more, it's a finite state process. A 'state' is simply a choice of 'coloured' states in the original NFA N.
  If N has n states, there are 2<sup>n</sup> such choices.
- This suggests how an NFA with *n* states can be converted into an equivalent DFA with 2<sup>*n*</sup> states.

The goal: converting NFAs to DFAs Worked example The general construction Clicker exercise

#### The subset construction: example

Our 3-state NFA gives rise to a DFA with  $2^3 = 8$  states. The states of this DFA are subsets of  $\{q0, q1, q2\}$ .



(Example string: aba)

The accepting states of this DFA are exactly those that *contain* an accepting state of the original NFA. 10/17

#### The subset construction in general

Given an NFA  $N = (Q, \Delta, S, F)$ , we can define an equivalent DFA  $M = (Q', \delta', s', F')$  (over the same alphabet  $\Sigma$ ) like this:

- Q' is  $2^Q$ , the set of all subsets of Q. (Also written  $\mathcal{P}(Q)$ .)
- δ'(A, u) = {q' ∈ Q | ∃q ∈ A. (q, u, q') ∈ Δ}. (Set of all states reachable via u from some state in A.)

• 
$$s' = S$$

• 
$$F' = \{A \subseteq Q \mid \exists q \in A. q \in F\}.$$

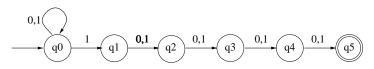
It's then not hard to prove mathematically that  $\mathcal{L}(M) = \mathcal{L}(N)$ . (See Kozen for details.)

## The subset construction: Summary

- We've shown that for any NFA *N*, we can construct a DFA *M* with the same associated language.
- So an alternative definition of 'regular language' would be 'language recognized by some NFA'.
- Often a language can be specified more concisely by an NFA than by a DFA.
- We can automatically convert an NFA to a DFA any time we want, at the risk of an exponential blow-up in the number of states. (In practice, DFA minimization will often mitigate this.)

### Exponential blow-up: an example

Recall the following NFA from the previous lecture:



Associated language:

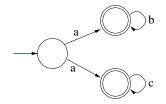
 $\{x \in \Sigma^* \mid \text{the fifth symbol from the end of } x \text{ is } 1\}$ 

Any DFA for recognizing this language will need at least  $2^5 = 32$  states, since in effect such a machine has to 'remember' the last five symbols seen.

## Clicker question

The goal: converting NFAs to DFAs Worked example The general construction Clicker exercise

Consider the following NFA over  $\{a, b, c\}$ :



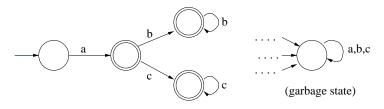
What is the *minimum* number of states an equivalent DFA can have?

- 03
- **2** 4
- 35
- **4** 6

#### Solution

The goal: converting NFAs to DFAs Worked example The general construction Clicker exercise

#### An equivalent DFA must have at least 5 states!



#### NFAs: a first application

Consider the following little theorem:

If  $L_1$  and  $L_2$  are regular languages over  $\Sigma$ , so is  $L_1 \cup L_2$ .

This can be shown using DFAs ... but it's dead easy using NFAs.

Suppose  $N_1 = (Q_1, \Delta_1, S_1, F_1)$  is an NFA for  $L_1$ , and  $N_2 = (Q_2, \Delta_2, S_2, F_2)$  is an NFA for  $L_2$ .

We may assume  $Q_1 \cap Q_2 = \emptyset$  (just relabel states if not).

Now consider the NFA

$$(Q_1 \cup Q_2, \Delta_1 \cup \Delta_2, S_1 \cup S_2, F_1 \cup F_2)$$

This is just  $N_1$  and  $N_2$  'side by side'. Clearly, this NFA recognizes precisely  $L_1 \cup L_2$ .

(Quite useful in practice — no state explosion!)



#### Relevant reading:

- Kozen chapters 5 and 6;
  - J & M section 2.2.7 (very brief).

Next time: Yet another way of specifying regular languages: via regular expressions (cf. Inf 1A).